# Deflection gear 3039



## Description

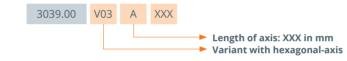
Bevel gearbox for the deflection of a rotary movement at an angle of 90° The gearbox can be supplied both with a hexagonal axle with a specific length or without an axle.

Simple mounting is made possible by a flexible screw fixing.

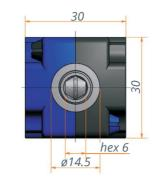
## Special features

- Maintenance-free
- Case-hardened steel bevel wheels
- Syntetic gear housing
- Ratio 1:1
- Suitable for both manual and electric motor drives


#### Variant key



#### 3039.00-0001

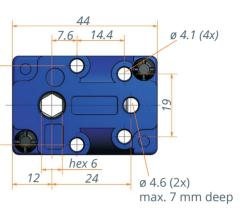


3039.00-V03AXXX



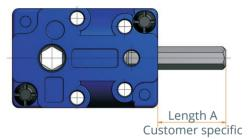
### Technical data

Model	3039.00-0002	3039.00-V03AXXX
Ratio	1:1	1:1
Input/Output	hex 6 mm	hex 6 mm
Number of bevel wheels	2	2
Max. drive torque	4 Nm	4 Nm
Length A	-	Customer specific
Housing	Synthetic	Synthetic



24





2